How to share your files internally with vBoxxCloud?

Share your files securely with colleagues






Easily collaborate with colleagues in times of COVID

vBoxxCloud gives you the opportunity to:

- Collaborate with colleagues in a safe environment.
- Share files securely from anywhere.
- Quickly sync files to any device.
- Work offline from your own computer.





Work in Team Shares



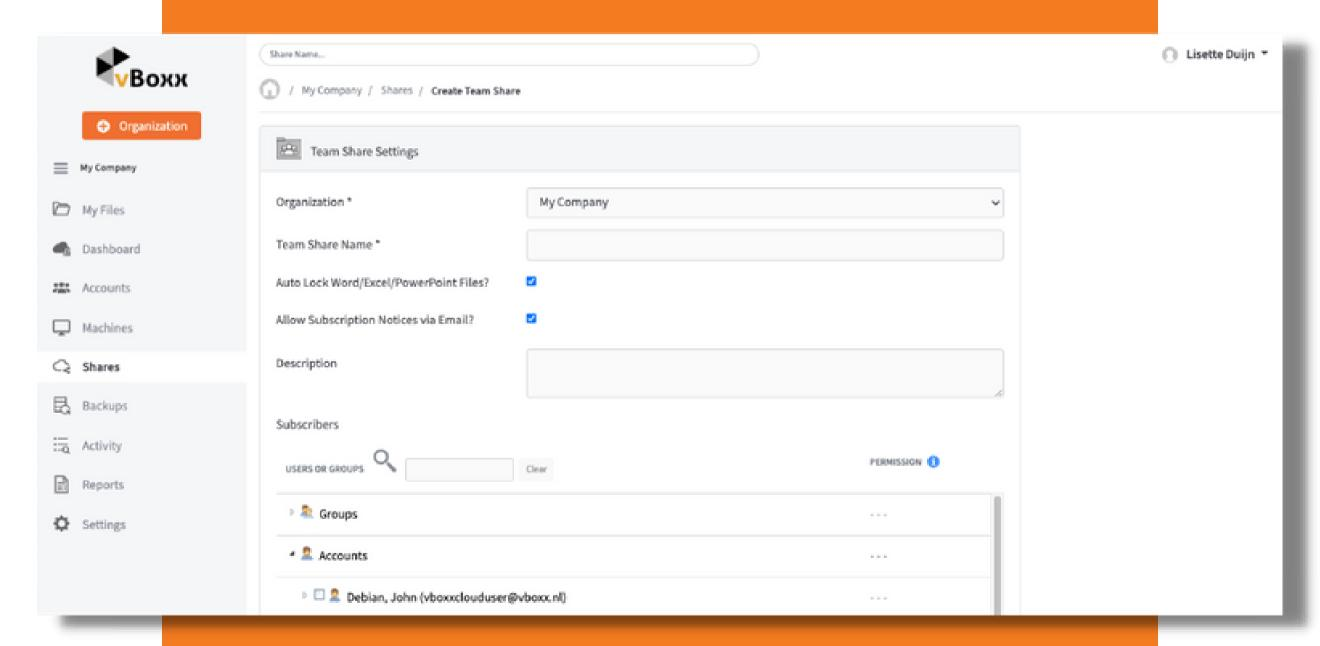
- Share and work with multiple users at the same time in the same team folder. You can immediately see each other's adjustments.
- Determine how and which users have access to that shared folder.



Press the button: "Create Team Share"

Choose a name for the folder and add the users you want to share files with in the folder.

Shares > Create Team Share



Determine user rights

Specify permissions for: Duijn, Patrick

ITEM (FOLDER & FILE)							FILE					FOLDER		
ROLE	OWNER	TRIM	PURGE	DELETE	SHARE	SYNC	VIEW	PRINT	READ	WRITE	WEB	LIST	CREATE	DELETE
O Co-Owner	✓	~	✓	✓	✓	~	~	✓	~	✓	~	~	✓	~
Collaborator	×	×	×	✓	~	~	~	✓	~	✓	~	~	✓	~
○ Editor	×	×	×	✓	×	~	~	~	~	~	~	~	~	~
○ Web Editor	×	×	×	~	×	×	~	×	×	×	~	~	✓	~
○ Viewer	×	×	×	×	×	~	~	✓	~	×	×	~	×	×
O Previewer	×	×	×	×	×	×	~	×	×	×	×	~	×	×
O Uploader	×	×	×	×	×	×	×	×	×	×	×	~	✓	×

Determine the correct permissions per user and ensure that users can only edit files if specified.

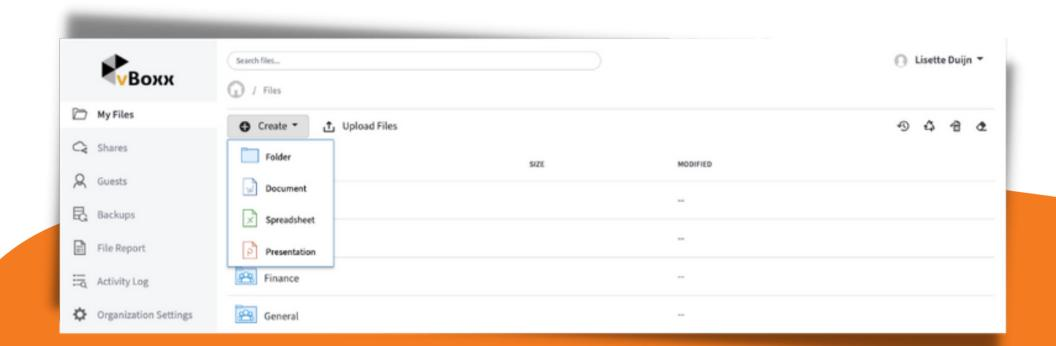
Close



More info on:
<u>User Rights</u>

Work in shared team folders





01 Via the web browser

Users added in the team folders can create documents securely and collaborate with colleagues in real-time.

02 Via your computer

Users can also work from the computer as usual. Team shares synchronize to your own computer.

With vBoxxCloud, you can be assured that files can be shared with colleagues securely!

Find out more about our product at: <u>vBoxxCloud</u> <u>Homepage</u>.

Do you have any questions? <u>Contact Us</u>.





